# ET-DLE055

This fixed-focus lens is designed for use with Panasonic's applicable projectors. The short-throw lens is ideal for rear projection. NOTE: The lens cannot be used by itself. It must be mounted onto the specified Panasonic DLP™ projector.

## **Specifications**

F value:	1.8
Focal distance (f):	11.9 mm
Throw ratio	WUXGA 0.785:1 (16:10 aspect ratio)
	WXGA 0.826:1 (16:10 aspect ratio)
	XGA 0.813:1 (4:3 aspect ratio)
Dimensions (W $\times$ H $\times$ D):	95 × 95 × 150 mm (3-3/4 × 3-3/4 × 5-29/32 inches)
Weight:	0.8 kg (1.8 lbs)
Applicable projector:	Group A PT-DZ870/DZ870L/DW830/DW830L/DX100/DX100L
	Group B PT-DZ770/DZ770L/DW740/DW740L/DX810/DX810L/DZ680/DZ680L/ DW640/DW640L/DX610/DX610L/DZ6710/DZ6710L/DW730/DW730L/ DX800/DX800L/DZ6700/DZ6700L/DW6300/DW6300L/D6000/D6000L/ D5000/D5000L
	Group C PT-RCQ10/RCQ10L/RCQ80/RCQ80L/RZ990/RZ990L/RZ890/RZ890L/ RZ790/RZ790L/RZ690/RZ690L/RZ120/RZ120L/RZ970/RZ970L/ RW930/RW930L/RX110/RX110L/RZ870/RZ870L/RZ770/RZ770L/ RW730/RW730L/RZ670/RZ670L/RZ660/RZ660L/RW630/RW630L/ RW620/RW620L
	Group D PT-DZ780/DZ780L/DW750/DW750L/DX820/DX820L

#### **Dimensions**

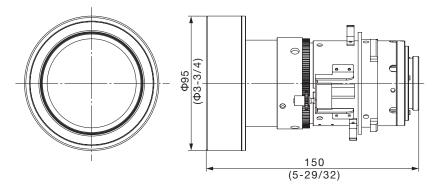
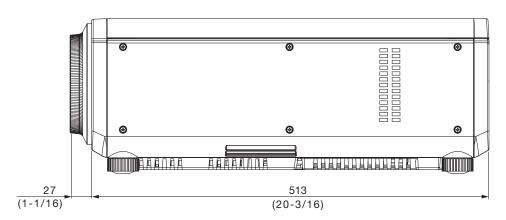


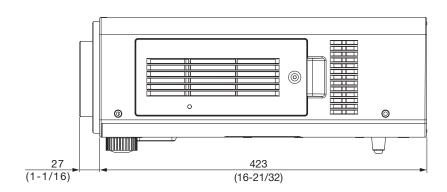
Illustration shows the lens attached to an applicable projector.

[Group A]

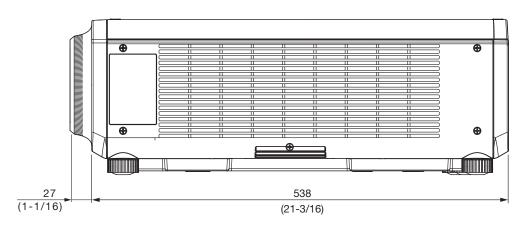


unit : mm (inch) NOTE: This illustration is not drawn to scale.

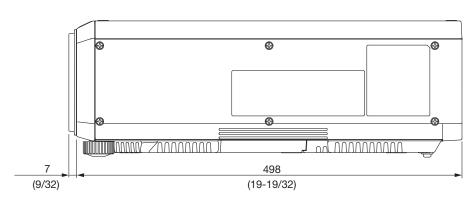
## [Group B]



#### [Group C]



#### [Group D]



unit : mm (inch) NOTE: This illustration is not drawn to scale.

For information on the projection distance, refer to the specifications for the projector to which the lens will be mounted. DLP is a trademark of Texas Instruments. Weights and dimensions shown are approximate. Specifications subject to change without notice.